
i sk<sup>w</sup>est \_\_\_\_\_

Lesson 6: Personality 1

# Listening Activity

**6A. Instructions:** listen as people describe themselves. Mark the things they mention with an X.



**6B. Instructions:** listen as people describe themselves. If they say they ARE what is shown in a picture, circle that picture. If they say they are NOT or do not mention what is shown, cross out the picture.



#### Lesson 7: Colors

## Listening Activity

**7A. Instructions:** listen as the speaker tells you what color different people's houses are. Color the house according to what is said and write the color WORD on the line.

1. 2. łu plasí citx<sup>w</sup>s łu malí citx<sup>w</sup>s 3. 4. łu elís citx<sup>w</sup>s łu tapít citxws 5. 6. łu susán citx<sup>w</sup>s łu plasí citx<sup>w</sup>s

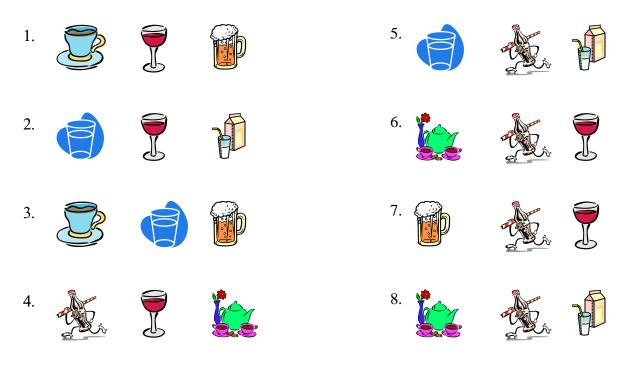
Lesson 8: Drinks

Listening Activity

**8A. Instructions:** circle the drink that the speaker says they are drinking.




**8B.** Instructions: circle the drink that the speaker says they want to drink.



Lesson 9: Weather

Listening Activity



**9B. Instructions:** listen to the sounds and words for each situation. Then write an X under the weather expression that best matches what you heard.


1.	i q <sup>w</sup> q <sup>w</sup> ec	ċalt	i Åaq
2.	es tipéysi	es mx <sup>w</sup> pmi	es sšalúsi
3.	i xa	i k <sup>w</sup> k <sup>w</sup> liĺ	es néwti

i sk<sup>w</sup>est \_

Lesson 10: Places to Go 1

Listening Activity

**10A. Instructions:** the speaker will tell you where they are going. Circle the picture that matches.



**10B. Instructions:** listen to the answers to the questions. If the speaker is going to the place shown, circle it. If they are not going there, cross out the picture shown.

