Lessson 36: People

36A. Instructions: listen as the speaker answers questions about other people. Based on what you hear, draw a line from the person to the correct relationship word, and then circle the person's correct age.

1.



atól

2.



akát

3.



tolotí

4.



klolí

5.



atwén

A.

sm?em

37 38

B.

šéšutm

12 14

C.

slaxt

41 45

D.

ttwit

15 16

E.

stmélis

21 23

36B. Instructions: listen as the speaker answers questions about other people. Based on what you hear, draw a line from the person to the correct relationship word, and then circle the person's correct age.

1. A. $ilm \acute{i} x^w m$ 72 76 atwén 2. В. ttwit yuúst 3 4 3. C. šmeň 51 59 pisamá 4. D. $sqltmix^{w} \\$ sisíl 41 45 5. E. stṁélis

82

83

čon

Lessson 37: Phsical Description 3

37A. Instructions: listen to the answers to the questions. Circle the picture if the speaker says they ARE that attribute. Cross-out the picture if the speaker says they are NOT that attribute.

1.



2.



3.



4.



5.



6.




7.



8.



37B. Instructions: listen as the speaker answers questions about the people. Based on what you hear, circle the attributes that describe the person and cross out those that do NOT describe the person.



Lessson 38: Plants

Listening Activity

38A. Instructions: listen to the answers to the questions. If the picture shows what is talked about, circle it. If it does not show what is talked about, cross it out.

1.



2.



3.



4.



5.



6.




7.



8.




38B. Instructions: listen as the speaker answers questions about the plants. Then, circle the place where the plant is said to grow.




Lessson 39: Personality 2

Listening Activity

39A. Instructions: for each item, circle the SINGLE face if what is being said uses the SINGULAR form, HE or SHE. Circle the DOUBLE faces if what is being said uses the PLURAL form, THEY. Then circle the personality word that is being mentioned.



39B. Instructions: listen to the person speaking. If the people described are said to have the personality trait, circle the corresponding picture. If they are said NOT to have the personality trait, cross-out the corresponding picture. If the trait is not mentioned, do not mark the picture.



Lessson 40: Bodily Functions

Listening Activity

40A. Instructions: listen to the answers to the questions. If the speaker did the action that is shown, circle the action picture. If they did not do what is shown, cross out the action picture.

1.



2.



3.



4.



5.



6.



7.



8.



9.



10.



40B. Instructions: listen as the speaker answers the questions. If they answer yes, CIRCLE the picture that matches what they are going to do. If they say NO, CROSS-OUT the corresponding picture.

