Lesson 16: Classroom Objects

ta

ta

Listening Activity

16A. Instructions: listen for each question. If you are asked about one of the items whose picture is shown, then circle $un\acute{e}$? and then circle the picture of the item. If the item is not shown, simply circle the word ta.

1. uné?







^{2.} uné?







3. uné? ta







4. uné? ta







5. uné? ta







16B. Instructions: listen to the person speaking. Circle the items that they mention, and cross out the items that they DO NOT mention.

1. 2. 3. 4. 5.

Lesson 17: Clothes 1

Listening Activity

17A. Instructions: as the speaker answers each question, circle the item that matches their answer.

1. 2. 3. 4. 5. 6. 7. **17B. Instructions:** listen to the answers to the questions. If the speaker is wearing the item shown, circle it. If they are NOT wearing the item show, cross it out.





2.



3.



4.



5.




6.



7.



8.



9




TT				4	4
K	വ	1	SD	ΔI	
1,	aı	u	อม	CI.	

i skwest _____

Lesson 18: Body Parts

Listening Activity

18A. Instructions: number the body parts to show the order in which they are mentioned.



18B. Instructions: number the body parts to show the order in which they are mentioned.



Lesson 19: Actions 2

Listening Activity

19A. Instructions: for each item, circle the SINGLE face if what is being said uses the SINGULAR forms, YOU and I. Circle the DOUBLE faces if what is being said uses the PLURAL form, THEY. Then circle the PLACE that is being mentioned.

1.











2.











3.











4.











5.











19B. Instructions: listen to the answers to the questions. If the speaker WENT to the place shown, circle it. If they DID NOT go there, cross out the place shown.

1.



2.



3.



4.



5.



6.




7.



8.



9.



Lesson 20: Days of the Week

Listening Activity

20A. Instructions: for each item, circle the circle the day of the week that is mentioned, then circle the action that was done on that day.

1. sčacé

sčxwe

?aslá







2. čałlá

mo

clčsta







3. sčł?e?

clčsta

čałlá







4. mo

?aslá

sčxwe







5. sčx^we

sčacé

sčl?e?







the question, according to what they have said. 1. sčacé ?aslá mo 2. čałlá sčxwe clčsta 3. sčł?e? sčacé mo 4. sčxwe ?aslá čałlá 5. sčacé clčsta sčł?e? 6. sčł?e? clčsta čałlá 7. ?aslá $s\check{c}\dot{x}^we$ sčacé 8. ?aslá čałlá sčł?e? 9. clčsta sčł?e? mo 10. čałlá sčacé mo

20B. Instructions: listen to the person tell about the day of the week. Then, circle the answer to