## Lesson 11: Having a Meal

Listening Activity

11A. Instructions: circle the item mentioned by the speaker or speakers.

1.







5.







2.







6.







3.







7.







4.







8.







**11B. Instructions:** the speaker will ask for things. Write a 1 under the first thing mentioned and a 2 under the second thing mentioned. Put an X under the item that is NOT mentioned.

1.





a

2.





3.





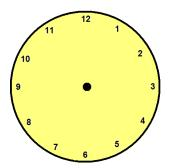


# Lesson 12: Telling Time

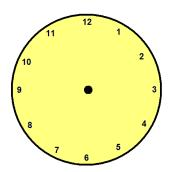
Listening Activity

**12A. Instructions:** draw the correct hands on the clock for the *on-the-hour* time that is mentioned.

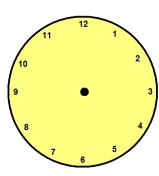
1.



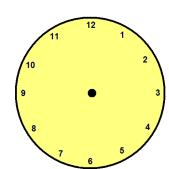
2.



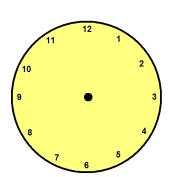
3.



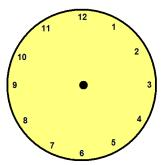
4.



5.

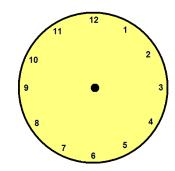


6.

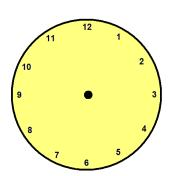


**12B.** Instructions: draw the hands on the clock for the *on-the-HALF-hour* time that is mentioned.

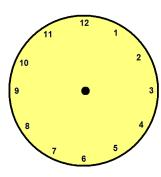
1.



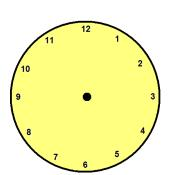
2.



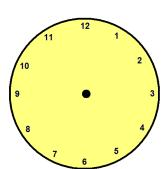
3.



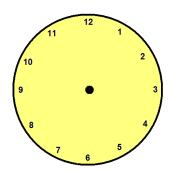
4.



5.



6.



# 1. 2. 3. 4. 5. 6.

**12C.** Instructions: write in the numbers to show the exact time that is mentioned.

### Lesson 13: Food 2


Listening Activity

**13A. Instructions:** listen to the person speaking. Circle the foods they LIKE and cross out the foods that they DISLIKE.

1.







2.








3.









4.







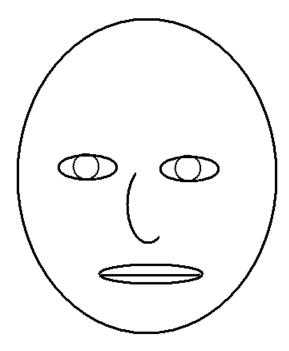
**13B. Instructions:** listen to the person speaking. Circle the foods they WANT and cross out the foods that they DO NOT WANT.



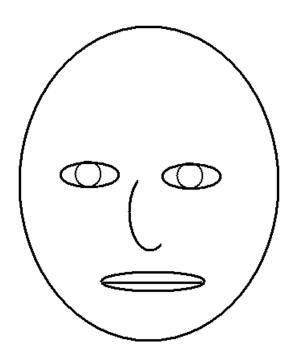
# Lesson 14: Physical Descriptions 2

Listening Activity

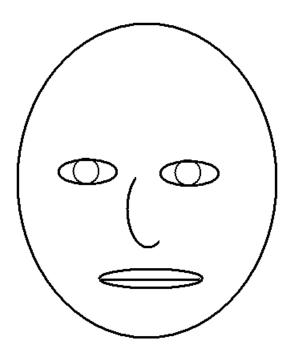
14A. Instructions: listen to the person speaking. Draw and color the face to match what they say.



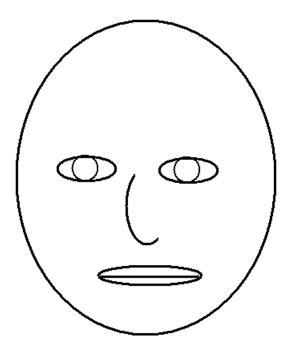
**14B. Instructions:** listen to the person speaking. Then draw and color the face to match what they say.



**14C. Instructions:** listen to the person speaking. Then draw and color the face to match what they say.



14D. Instructions: listen to the person speaking. Draw and color the face to match what they say.



### Lesson 15: Actions 1

# Listening Activity

**15A. Instructions:** for each item, circle the SINGLE face if what is being said uses the SINGULAR forms, YOU and I. Circle the DOUBLE faces if what is being said uses the PLURAL form, THEY. Then circle the action word that is being mentioned.

1.			
2		\ <b>6</b>	w' <b>&gt;</b>
2.			
3.			
4.			
5.			

**15B. Instructions:** listen to the person speaking. Circle the actions they LIKE to do and cross out the actions that they DO NOT LIKE to do.

1. 2. 3. 4. 5.